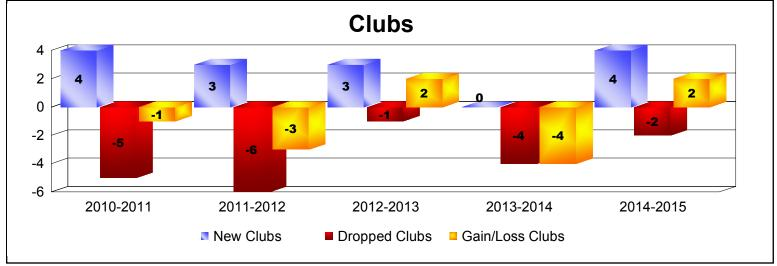
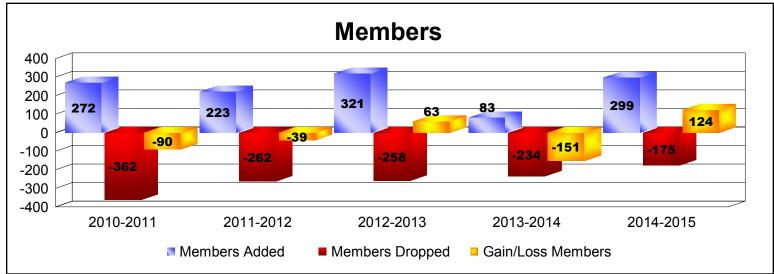
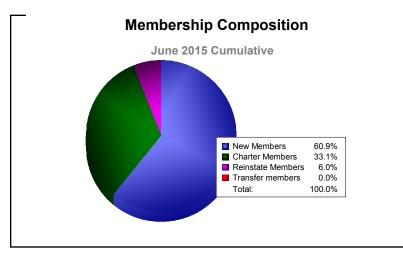
District 301 B2

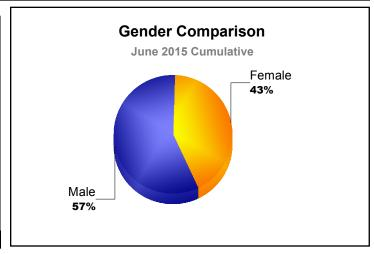
As of June 2015 Cumulative

Year	New Clubs	Dropped Clubs	Gain/ Loss Clubs	New Members	Charter Members	Reinstate Members	Transfer Members	Total Member Added	Total Members Dropped	Gain/ Loss Members
2010-2011	4	-5	-1	129	87	55	1	272	-362	-90
2011-2012	3	-6	-3	98	80	44	1	223	-262	-39
2012-2013	3	-1	2	146	83	90	2	321	-258	63
2013-2014	0	-4	-4	70	9	4	0	83	-234	-151
2014-2015	4	-2	2	182	99	18	0	299	-175	124
Average	3	-4	-1	125	72	42	1	240	-258	-19









MBR0065 Page 1 of 1 7/23/2015 9:13:07AM